

# **AQUABOOST**

### SP2V-5HM06S-VARiFLO-24

The Aquaboost SP2V-5HM06S-VARiFLO-24 booster set utlises WRAS approved components\* and features two stainless steel multistage pumps mounted on a galvanised steel base plate. The pumps are operated by our advanced variable speed controller and will deliver a nominal flow rate of 5 m<sup>3</sup>/h (Per Pump) and nominal head pressure of up to 3.8 bar.

\*WRAS & KIWA Regulation 4 approval pending









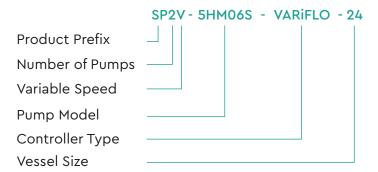
#### **Features**

- Flow rates up to 8.5 m<sup>3</sup>/h (per pump)
- Head pressure up to 4.6 Bar
- Variable speed pump control
- Duty-assist and duty-standby modes
- Full WRAS & KIWA Regulation 4 approval pending
- 304 Stainless Steel pumps
- 304/316 Stainless steel manifold assembly
- 24 litre pressure vessel with flow through isolation & drain valve
- Air cooled inverters
- BMS Volt free contacts
- External Low Water
- Electronic dry run protection
- AV mounts & Flexible connectors optional

#### **Applications**

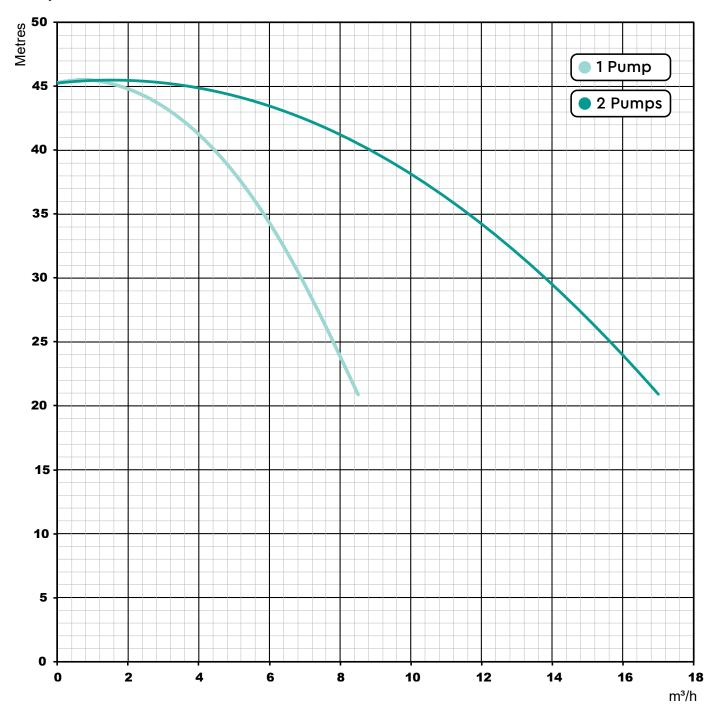
 Cold water pressure and flow boosting in a range of domestic, commercial and industrial applications

### **Product Code Structure**





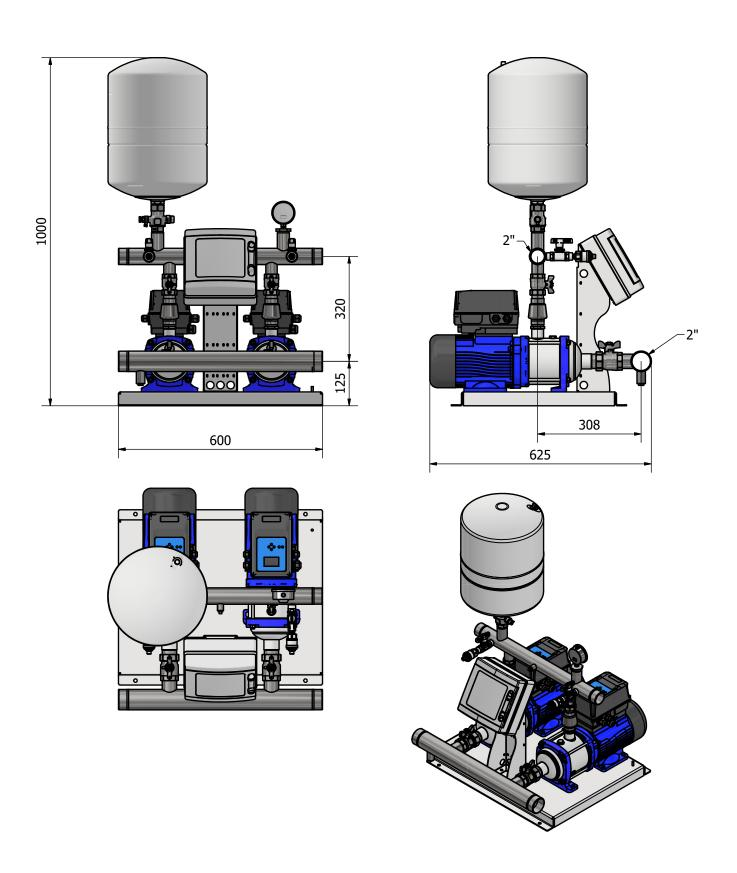
## Pump Characteristic SP2V-5HM06S-VARiFLO-24





Aquaboost Model		SP2V-5HM06S-VARiFLO-24 62027
General	Warranty	2 Years
	WRAS approval	Pending
	Conformity certification	CE / UKCA
Features	Dry run protection	✓
	Glycerine filled pressure gauge	✓
	Pump check valve(s)	✓
	BMS volt-free contacts	✓
Performance	Nominal head	3.8 bar
	Maximum head (closed valve)	4.6 bar
	Nominal flow rate	5 m³/h (per pump)
	Maximum flow rate	8.5 m³/h (per pump)
	Minimum static inlet pressure	1 metre
	Maximum static inlet pressure	10 metres
	Maximum ambient air temperature	Max 40 °C
	Water temperature range	Min 4 °C ∕ Max 23 °C
	Maximum working pressure (kPa / bar)	1000 kPa / 10 bar
Connections	Inlet	2" BSP
	Outlet	2" BSP
Manifold	Manifold construction	Stainless steel
	Pump isolation valves	Full bore, lever
Pump	Number of pumps	2
	Pump type	Multistage centrifugal (horizontal)
	Pump body	Stainless steel
	Impeller	Stainless steel
	Mechanical seal	EPDM / Silicon Carbide / Carbon
	Motor type	Induction (current overload sensor)
	Duty rating	Continuous (S1)
Electrical	Power supply / phase / frequency	230 V / 1 / 50Hz
	Power consumption	1.1 kW (per pump)
	Current – full load	4.1 Amps (per pump)
Physical	Enclosure protection	IP55
	Width	635 mm
	Depth	625 mm
	Height	1000 mm
	Weight	59 kg





\*Please add 32mm to the total height from the base of the pump when AV mounts are used.

Stuart Turner Limited reserves the right to amend specifications without notice.